# Commercial and Industrial Aluminumcase Diaphragm Meters Capacity Ratings from 800 scfh to 5000 scfh



AMC Quality System QMI is Accredited by:



ISO 9002 Certified






### **Commercial and Industrial Aluminumcase Diaphragm Meters**

American Meter has a strong commitment to supplying highquality diaphragm meters that meet and exceed the requirements of the industry. Our pledge to continuously improve longterm performance and acceptability of our diaphragm meters has made us the leading supplier to the industry.

American Meter's compact, lightweight, aluminumcase meters are designed to provide positive displacement accuracy for industrial or commercial loads. The one-piece aluminum alloy body, top and covers provide durability and high resistance to impact damage. Each model incorporates refinements in design and materials pioneered by American Meter to give the best in-service performance at lowest maintenance costs.

To eliminate lost revenue from inaccurate measurement of gas volumes due to temperature changes, every American meter is available with temperature compensation.



### Features and Benefits

#### Lightweight and attractive meter

American Meter's light and compact aluminumcase diaphragm meter reduces handling, shipping, storing and setting costs. Modern styling and attractive appearance assure ready customer acceptance.

#### Valve material and design

The use of Durafil valves and the established American design of valve motion and related parts insures long-term proof stability and minimum wear.

#### Molded Duramic diaphragms

Molded, three-convolution Duramic diaphragms have uniform thickness and flexibility insuring smooth operation and long life with sustained accuracy for all fuel-gas services.

#### Low-friction seals

Synthetic grommet-type flag-rod seals provide minimum friction and show no leakage after millions of cycles.

#### Adjustable tangent

Completely adjustable tangent can be easily adjusted for proof (without the use of a soldering iron) through the meter-handhole opening. Temperature compensating tangents are also available for each meter size.

#### Rugged, flag rods

Heavy, rugged, reinforced flag rods insure positive alignment and sustained accuracy.

#### Large, self-lubricating bearings

Critical bearing points contain extra-large, oil-impregnated bushings that are self lubricating for the life of the meter.

#### Exterior-body treatment

A single-coat, polyester-powder finish exhibits extreme weather and chemical-penetration resistance.

### Steel connection threads

Permanent-steel inserts eliminate thread galling.

#### Accessories

Every aluminumcase diaphragm meter may be equipped with a temperature-compensating tangent, pressure-compensating index or with a mechanical or electronic-volume corrector.


#### Choice of indexes

All American Meter aluminumcase diaphragm meters are available with English or metric-reading indexes. Either a pointer-type or digital (odometer-type) index makes for effortless reading.

### Recommended Basic Metering Equipment

Shown below are the elements of a basic meter installation with associated equipment, including:

- 1. A filter to remove particles that might impair accuracy
- or cause undue maintenance of the downstream regulators or meter.
- 2. An upstream pressure regulator to bring the meter inlet pressure down to a lower, steady level.
- 3. A meter to totalize consumed volume.
- 4. An output-pressure regulator as required for the gas use.



#### Systems for Gas Measurement

Remote Volume Pulser (RVP) The American RVP Pulser Transmitter uses a form 'A' type reed-switch mechanism to provide accurate pulse outputs for the complete range of American diaphragm meters. This range of pulsers is the basis of the American Meter AMR system and has been subjected to extensive life and environmental testing. See bulletin IMP 6771 for complete information on the RVP.

Local Indication Only American Meter offers various index types for local totalization of gas flow. Shown below are a standard circle-type index, a metric-odometer index, and a pressure-compensating index. See bulletin PL 3800 for a complete listing of indexes available.

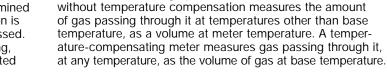


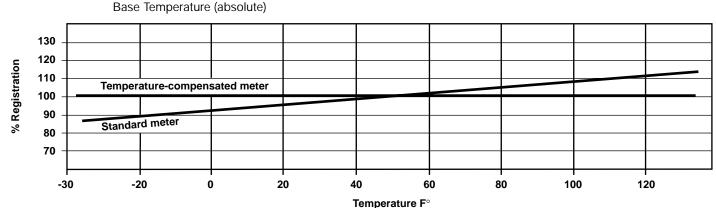
Pressure-compensating index

This is shown in the graph below where a standard meter

#### Facts on Temperature Compensation

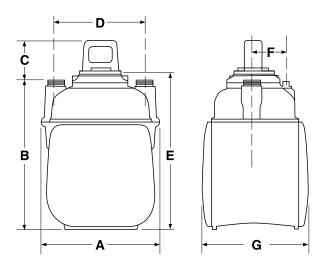
The ability to accurately measure a gas at base temperature volume with a temperature compensated meter is determined by percent registration and not proof. Percent registration is the meter reading for 100 standard cubic feet of gas passed. In order for a meter to fulfill this function of compensating, its proof has to be automatically and continuously adjusted to equal: 100 x Meter Temperature (absolute)





# AL-800 and AL-1000 Aluminumcase Diaphragm Meters

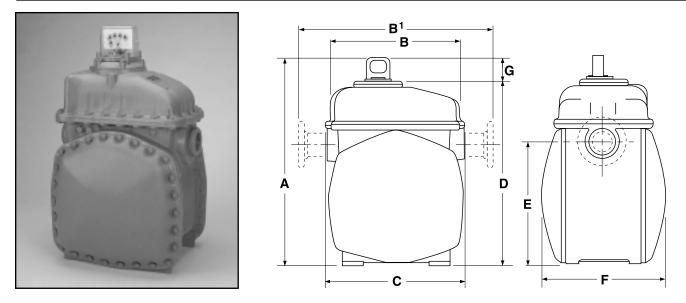




Meter Mo	del MAOP	A	L-800	AL-	1000			
Inlet	Differential	20 psig 100 psig		25 psig	100 psig			
Pressure (psig)	Pressure (in. w.c.)	Meter Capacity (scfh) For 0.60 S.G. Gas						
0.25	1/2	800	800	1,000	1,000			
0.25	2	1,700	1,700	2,200	2,200			
5	2	2,100	2,100	2,700	2,700			
10	2	2,600	2,600	3,400	3,400			
15	2	2,800	2,800	3,700	3,700			
20	2	3,200	3,200	4,100	4,100			
25	2	-	3,500	4,600	4,600			
30	2	-	3,800	-	5,000			
50	2	-	5,100	_	6,600			
75	2	-	6,500	_	8,400			
100	2	_	7,800	-	10,100			
Cubic Feet Per Revolu	ution		5/	13				
Proving Circle Volume	(English)	5 ft <sup>3</sup> or 10 ft <sup>3</sup>						
Proving Circle Volume	(Metric)	0.1 m <sup>3</sup>						
Undergear Ratio (Engl	ish)	13:1 (5 ft <sup>3</sup> ) or 26:1 (10 ft <sup>3</sup> )						
Undergear Ratio (Metr	ric)	9:1						
Installation Instruction	s Bulletin	IM 3701						
Parts List Bulletin			RPL	3807				

МАОР			Dim	ensions (inc	hes)			Waight	
(psig)	А	В	с	D	E	F	G	Weight Ibs.	Connections
AL-800									
20	14.12	18.50	4.81	11.00	19.12	4.38	13.25	50	1-1/4"–30 LT 1-1/2"–45 LT #3-4 Sprague
20	14.12	19.19	4.19	11.00	19.12	4.38	13.25	50	1-1/2" NPT (F)
100	14.62	18.75	5.19	11.00	19.75	4.38	16.62	70	1-1/2" NPT (F)
100	14.62	19.81	4.12	11.00	19.75	4.38	16.62	70	#3-4 Sprague
AL-1000									
25	14.12	18.50	4.81	11.00	19.12	4.38	13.25	54	1-1/2"–45 LT 1-1/2" NPT (F)
25	14.12	19.25	4.06	11.00	19.12	4.38	13.25	54	2"–100 LT
25	14.12	20.25	3.06	11.00	19.12	4.38	13.25	54	#5 Sprague
100	14.62	18.75	5.19	11.00	19.75	4.38	16.62	78	1-1/2" NPT (F)

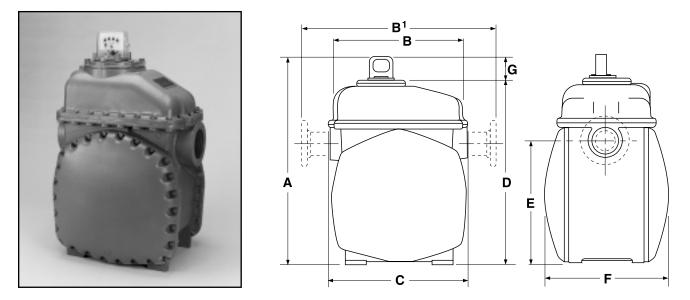
# AL-1400 Aluminumcase Diaphragm Meters



Meter Model N	Meter Model MAOP					
Inlet Pressure (psig)	Differential Pressure (in. w.c.)	100 psig Meter Capacity (scfh) For 0.60 S.G. Gas				
0.25	0.25 1/2					
0.25	2	3,000				
5	2	3,700				
10	2	4,600				
15	2	5,000				
20	2	5,600				
25	2	6,200				
30	2	6,800				
50	2	9,000				
75	2	11,500				
100	2	13,800				
Cubic Feet Per Revolution		5/7				
Proving Circle Volume (English)		5 ft <sup>3</sup> or 10 ft <sup>3</sup>				
Proving Circle Volume (Metric)		0.1 m <sup>3</sup>				
Undergear Ratio (English)	Undergear Ratio (English)					
Undergear Ratio (Metric)						
Installation Instructions Bulletin		IM 3701				
Parts List Bulletin		RPL 3808				

МАОР	Dimensions (inches)									
(psig)	А	В	B <sup>1</sup>	с	D	E	F	G	Weight Ibs.	Connections
AL-1400										
100	28.88	17.25	-	17.38	24.62	15.00	15.88	4.25	120	2" NPT(F)
100	28.88	17.25	-	15.75	24.62	15.00	15.88	4.25	120	3" NPT (F)
100	28.88	-	28.00	-	24.62	15.00	15.88	4.25	132	3" Flanged

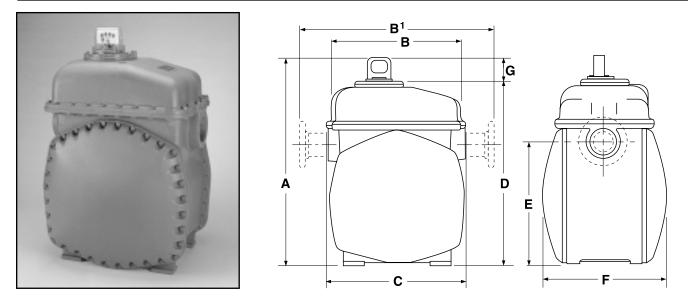
# AL-2300 Aluminumcase Diaphragm Meters



Meter Model N	Meter Model MAOP					
Inlet Pressure (psig)						
0.25	0.25 1/2					
0.25	2	5,000				
5	2	6,200				
10	2	7,700				
15	2	8,400				
20	2	9,400				
25	2	10,400				
30	2	11,400				
50	2	15,000				
75	2	19,100				
100	2	23,000				
Cubic Feet Per Revolution		1-1/4				
Proving Circle Volume (English)		10 ft <sup>3</sup> or 100 ft <sup>3</sup>				
Proving Circle Volume (Metric)		0.1 m <sup>3</sup> or 1.0 m <sup>3</sup>				
Undergear Ratio (English)	-					
Undergear Ratio (Metric)						
Installation Instructions Bulletin		IM 3701				
Parts List Bulletin		RPL 3809				

МАОР	Dimensions (inches)									Weight	
(psig)	А	В	B1	с	D	E	F	G	Weight Ibs.	Connections	
AL-2300											
100	33.31	21.00	-	21.62	29.06	17.88	18.25	4.25	175	4" NPT(F)	
100	-	-	32.00	-	-	-	-	-	192	4" Flanged	

# AL-5000 Aluminumcase Diaphragm Meters



Meter Model N	Meter Model MAOP					
Inlet Pressure (psig)	Differential Pressure (in. w.c.)	100 psig Meter Capacity (scfh) For 0.60 S.G. Gas				
0.25	0.25 1/2					
0.25	2	11,000				
5	2	13,500				
10	2	17,000				
15	2	18,500				
20	2	20,600				
25	2	23,000				
30	2	25,000				
50	2	33,000				
75	2	42,000				
100	2	50,500				
Cubic Feet Per Revolution		2-6/7				
Proving Circle Volume (English)		10 ft <sup>3</sup> or 100 ft <sup>3</sup>				
Proving Circle Volume (Metric)		1.0 m <sup>3</sup>				
Undergear Ratio (English)						
Undergear Ratio (Metric)						
Installation Instructions Bulletin		IM 3701				
Parts List Bulletin		RPL 3810				

МАОР	Dimensions (inches)									
(psig)	А	В	B1	с	D	Е	F	G	Weight Ibs.	Connections
AL-5000										
100	40.00	26.25	-	26.00	35.75	23.38	23.62	4.25	310	4" NPT(F)
100	-	-	32.00	-	-	-	-	-	327	4" Flanged

### **Commercial and Industrial Aluminumcase Diaphragm Meters**

#### **Ordering Information**

- 1. Model
- 2. Working pressure
- 3. Temperature compensation (if required)
- 4. Connections
- 5. Type of index
- 6. Type of index box
- 7. Required proof
- 8. Meter finish type and finish

# A Complete Family of Gas Measurement, Pressure Regulation, and Testing Systems



Turbine Gas Meters High-performance meters provide accurate measurement of high-volume gas flow. Turbines are available from 3" to 12" line sizes and line pressures up to 1440 psig.



Electronic Instruments Electronic correction of temperature or pressure or both at the meter. Data can be accessed via the unit's display, downloaded to a personal computer or transmitted via modem.



Pressure Regulators Inlet- and outlet-pressure regulators with a wide range of capacities. These regulators have optional overpressure and underpressure shutoff and full-capacity internal relief.



Test Apparatus SNAP – The Sonic Nozzle Auto Prover provides unparalleled speed and accuracy in gas-meter proving.

American Meter Company is committed to a program of continuous quality enhancement. All equipment designed and manufactured by American Meter Company benefits from the company's quality assurance standards, which are approved to ISO 9001 or ISO 9002.

American Meter Company has a program of continuous product development and improvement; and, therefore, the information in this bulletin is subject to change or modification without notice.



300 Welsh Road Building One Horsham, PA 19044-2234 U.S.A. Phone: 215/830-1800 Fax: 215/830-1890



3037 Derry Road, West Milton, Ontario L9T 2X6 Canada Phone: 905/878-2361 Fax: 905/878-5758

Website: americanmeter.com